Product data sheet

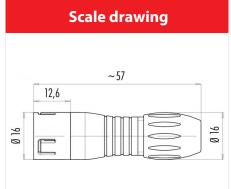
Miniature connectors

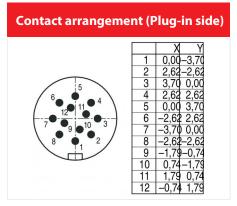


Product description Snap-In IP67 cable connector, Contacts: 12, 6.0 - 8.0 mm, shielding is not possible, solder, IP67, VDE

Snap-In IP67 series 720 Order number 99 9133 62 12







You can find the component part drawing and assembly instructions on the next page.

Technical data

General values

Connector design Connector locking system Termination Wire gauge (mm) Wire gauge (AWG) Cable outlet Upper limit temperature Lower limit temperature Customs tariff number Packaging Unit

Cable data

Approval 1

cable connector snap solder max. 0.25 mm² max. 24 6.0 - 8.0 mm 85 °C − 25 °C 85369010 100

VDE

Electrical values

Rated current (40 °C) Rated voltage Rated impulse voltage Pollution degree Overvoltage category Insulating material group Insulation resistance EMC compliance

Degree of protection Mechanical operation

Material

Contact material Contact plating Contact body material Housing material REACH SVHC

2 A 60 V 800 V Ш $\geq 10^{10} \, \Omega$ shielding is not possible

> 500 Mating cycles

CuZn (brass) Au (gold) PA (UL94 HB) CAS 96-45-7

(Imidazolidine-2-thione) CAS 7439-92-1 (Lead)



Product data sheet

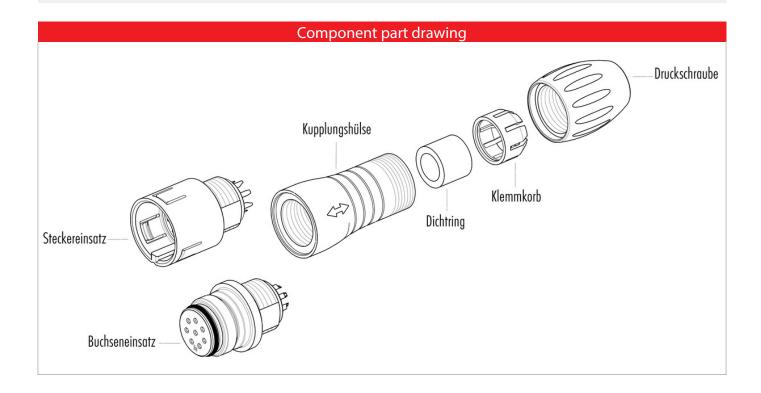
Miniature connectors

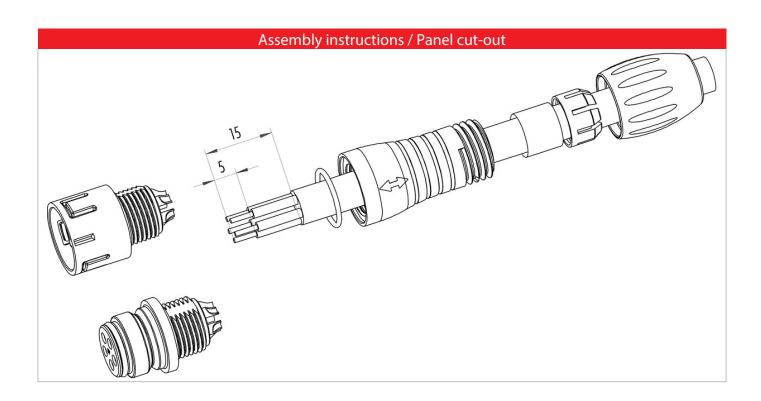


Product description Snap-In IP67 cable connector, Contacts: 12, 6.0 - 8.0 mm, shielding is not possible, solder, IP67, VDE

 Area
 Snap-In IP67 series 720

 Order number
 99 9133 62 12







Product data sheet

Miniature connectors



Product description Snap-In IP67 cable connector, Contacts: 12, 6.0 - 8.0 mm, shielding is not possible, solder, IP67, VDE

Area **Snap-In IP67 series 720**Order number **99 9133 62 12**

Security notices

The connectors are designed for use in plant, control system and electrical equipment. The end user is responsible for checking whether the connectors are suitable for use in other applications.

Connectors with degree of protection IP 67 and IP 68 are not suitable for use under water. When used outdoors, the connectors must be separately protected against corrosion. For further information about IP degrees of protection refer to 'Technical support' in the Download Centre.

